#### **International Journal of Research in Social Sciences**

Vol. 8 Issue 1, January 2018,

ISSN: 2249-2496 Impact Factor: 7.081

Journal Homepage: <a href="http://www.ijmra.us">http://www.ijmra.us</a>, Email: editorijmie@gmail.com

Double-Blind Peer Reviewed Refereed Open Access International Journal - Included in the International Serial Directories Indexed & Listed at: Ulrich's Periodicals Directory ©, U.S.A., Open J-Gage as well as in Cabell's

Directories of Publishing Opportunities, U.S.A

## A STUDY ON STUDENTS PERCEPTION AND SATISFACTION LEVEL TOWARDS MBA PROGRAMME IN PERIYAR UNIVERSITY

#### Dr.R.SubramaniyaBharathy<sup>1</sup>

#### Mrs.R.Rajapushpam<sup>2</sup>

#### **ABSTRACT**

The present study is an empirical analysis designed to measure the MBAstudents perception and satisfaction level towards the MBA programme they study. study undertaken with sample of 100 students. While selecting this institute, placement, activities done by the institute, computer lab facility, suggestion from friends and family, career goal of the student, positive word of mouth, experience of the faculty, guidance from the counselor, specialization offered and course provided by the institute, brand name of the institute and environment location are mostly considered by the students today more and more students who are opting master degree are very conscious regarding the selection of the institutions. After selecting such institute, it becomes important for them to have complete satisfaction at positive perception towards the course they have studied. Hence this study was carried out objective of the study is to about the student's perception and satisfaction level towards MBA program, to examine the knowledge and skills of students in business field and to analyze level of student's awareness towards MBA program. The study revealed that the students are highly satisfied with the factors like low fee, infrastructural facilities, teaching qualities etc..., where as they are dissatisfied with the number of

<sup>&</sup>lt;sup>1</sup> Assistant Professor, Periyar Institute of Management Studies (PRIMS),Periyar University, Salem

<sup>&</sup>lt;sup>2</sup> Ph.D Research Scholar, Periyar Institute of Management Studies (PRIMS), Periyar University, Salem

skill development workshops organized for the student. Certainly the study has contributed to all

stakeholders in training policies of strategies that may benefit the students' community for their

better future.

**Key words:** Perception, Satisfaction level, Institute, Environment.

INTRODUCTION

Education is gaining prime importance in today's competitive scenario. MBA is the common

abbreviation used for Masters of Business Administration. MBA is one of the most common

career choices amongst the youth in India today. This is purely because of the benefits that the

course offers. More and more MBA schools and management institutes are coming up in India.

There are more than thousand institutes all across the country that offers full time residential

MBAs. Distance learning MBA, online MBA and part time executive MBAs are also gaining

momentum. With the growing needs of the industry for world class managers, the institutes

offering MBAs has also gone up in the last few years.

**Definition of perception** 

Perception means perceiving, i.e., giving meaning to the environment around us. It can be

defined as a process which involves seeing, receiving, selecting, organizing, interpreting and

giving meaning to the environment.

**Nature of perception** 

(1) Perception is the intellectual process.

(2) Perception is the basic cognitive or psychological process.

(3) Perception becomes a subjective process and different people may perceive the same event

differently

STATEMENT OF THE PROBLEM

Today more and more students who are opting master degree are very conscious regarding the

selection of theinstitutions. As most of the students prefer premium institutes having reputation

128

International Journal of Research in Social Sciences http://www.ijmra.us, Email: editorijmie@gmail.com

in the education field, we wantto find out the perception and satisfaction level of the students evaluated while selecting an institute.

#### **OBJECTIVES**

- 1.To study about the student's perception and satisfaction level towards MBA program.
- 2.To examine the knowledge and skills of students in business field.
- 3.To analyze level of student's awareness towards MBA program.

#### **REVIEW OF LITERATURE**

Enwistle (2003), is that a student's motivation to learn is a key influence on how that student learns overall. The second assumption is that there is a relationship between the type and level of motivation to learn of a student and their expectations of that learning experience.

**DeBacker & Nelson** (1999) who suggest that these expectations of learning will have a number of different dimensions. In making the link between motivations and expectations, this paper considers motivation across two dimensions: Intrinsic motivation and extrinsic motivation.

Joseph SiaKee Ming (2010).has prepared a research paper on title, "Institutional Factors Influencing Students' College Choice Decision in Malaysia: A Conceptual Framework" Intense competition in the higher education sector in Malaysia has forced many universities to become "entrepreneurs" and implement marketing strategies in recruiting students both locally and abroad.

Lewis and Airey (2001) investigated secondary school students' perceptions towards tourismcareers in Trinidad and Tobago.

**Alshwaih** (2009) as well as reported that the students' attitudes and investigated the effects of a proposed blended learning towards the English language when teaching medical vocabulary to pre-med students in Arabian Gulf University. The findings did not show statistically significant differences regarding achievement or demonstrated a high degree of satisfaction with online unit. Some studies contacted with the viewpoints of students regarding blended learning.

#### LIMITATIONS OF THE STUDY

- 1. The study is conducted only in the Periyar university so results are applicable to this university only.
- 2. The sample is limited up to 100 respondents for the study.
- 3. Time constraint is considered as a main drawback.

#### RESEARCH METHODOLOGY

Research methodology is a way to systemically solve the research problem. It may be under as a science of studying how research is done scientifically and the steps that are generally adopted by a researcher in studying his research problem.

#### **Research Design**

In this project exploratory research has been undertaken. The purpose of exploratory studies is to achieve new insights into a phenomenon. The major emphasis in those studies is the discovery of new insights or ideas.

#### **Sampling Design**

In this project Stratified Random Sampling research has been undertaken.

#### **Sources of Data**

- Primary data
- Secondary data

#### Primary data

Primary data are collected through orderly structured questionnaire from the students pursuing MBA in Periyar University.

#### Secondary data

Secondary data are collected from articles, journals, books and websites.

#### **TOOLS FOR ANALYSIS**

The collected data were formulated using the statistical tools namely

- 1. Percentage analysis
- 2. Chi square method

#### DATA ANALYSIS AND INTERPRETATION

A structured questionnaire was framed and information were obtained from 100 MBA Student in Periyar University. The collected information was processed and formed into different tables. The calculations were done using statistical package for social science (SPSS).

#### PERCENTAGE ANALYSIS

TABLE NO 1. AGE GROUP OF THE RESPONDENTS

S.NO	AGE	NO.OF RESPONDENTS	PERCENTAGE
1.	20	6	6
2.	21	35	35
3.	22	35	35
4.	23	13	13
5.	24	4	4
6.	25	3	3
7.	26	2	2
8.	27	2	2
Total	1	100	100

#### CHART NO 1. AGE GROUP OF THE RESPONDENTS

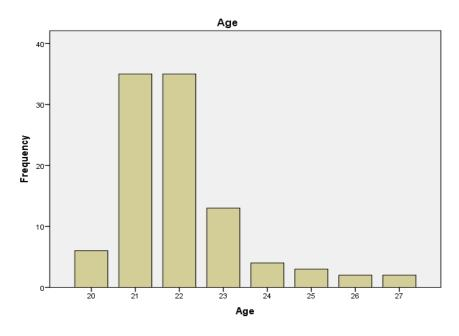


TABLE NO: 2. UNDER GRADUATION OF THE RESPONDENTS

S.NO	UNDER GRADUATION	NO.OF RESPONDENTS	PERCENTAGE
1.	B.Com	1	1
2.	B.COM	15	15
3.	B.COM CA	9	9
4.	B.SC	2	2
5.	B.SC AGRI	1	1
6.	B.SC BIO TECH	2	2
7.	B.SC MATHS	4	4
8.	B.Tech (IT)	2	2
9.	BA(english)	1	1
10.	BA(English)	1	1
11.	BBA	54	54
12.	BBA CA	3	3
13.	BCA	2	2
14.	BE	3	3
Total		100	100

**CHART NO: 2. UNDER GRADUATION OF THE RESPONDENTS** 

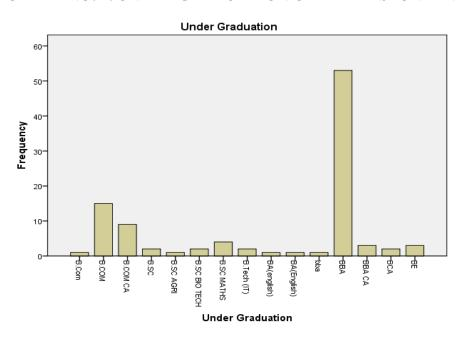


TABLE NO: 3. GENDER OF THE RESPONDENTS

S.NO GENDER		NO.OF RESPONDENTS	PERCENTAGE
1.	Male	60	60
2.	Female	40	40
	Total	100	100

**CHART NO: 3. GENDER OF THE RESPONDENTS** 

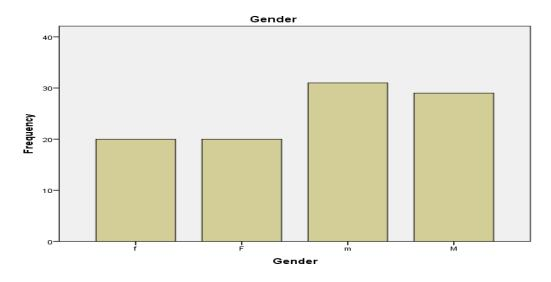


TABLE NO:4. MARITAL STATUS OF THE RESPONDENTS

S.NO	MARITAL STATUS	NO.OF RESPONDENTS	PERCENTAGE
1.	Married	1	1
2.	Unmarried	99	99
Total	•	100	100

CHART NO: 4. MARITAL STATUS OF THE RESPONDENTS

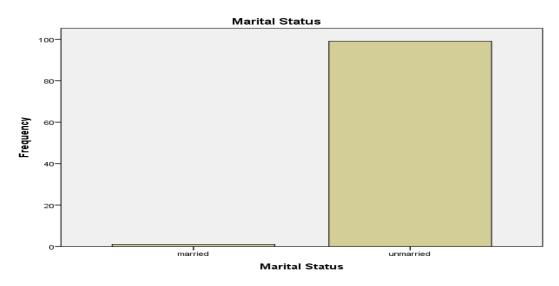


TABLE NO:5. PLACE OF RESIDENCE OF THE RESPONDENTS

S.NO	PLACE OF RESIDENCE	NO.OF RESPONDENTS	PERCENTAGE
1.	Rural	35	35
2.	Urban	65	65
Total		100	100

CHART NO: 5. PLACE OF RESIDENCE OF THE RESPONDENTS



TABLE NO:6. FATHER OCCUPATION OF THE RESPONDENTS

S.NO	FATHER	NO.OF RESPONDENTS	PERCENTAGE
	OCCUPATION		
1.	Business	20	20
2.	Employee	56	56
3.	Others	20	20
4.	Un employee	4	4
Total		100	100

**CHART NO:6. FATHER OCCUPATION OF THE RESPONDENTS** 

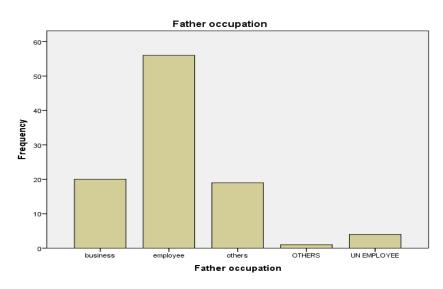


TABLE NO:7. FAMILY INCOME OF THE RESPONDENTS

S.NO	FAMILY INCOME	NO.OF RESPONDENTS	PERCENTAGE
1.	below Rs.10000	36	36
2.	10000-20000	43	43
3.	20000-30000	8	8
4.	Above 30000	13	13
Total		100	100



10000-20000 100000-20000 20000-30000 ABOVE 30000 Above 35000 ABOVE30000

#### CHART NO:7. FAMILY INCOME OF THE RESPONDENTS

INTERPRETATION FOR DEMOGRAPHICAL FACTORS

Family Income

# The percentage analysis (frequency tables shows that the most of the respondence are belonging from the age group of above 21,22 (35 %), where has the under graduation were studied BBA (54%), the most of the respondence were Male (60) then the majority of the respondents were Unmarried (99%), Majority of the respondents were Place of Residence Where Urban (65), The respondents father occupation has been Employee (56%) finally most of the respondence were earn Family Income (Per month)Between 10000-20000 (43%).

#### **CHI-SQUARE TEST**

10-

### 1. Association between demographical factors and Reason for choose MBA as a PG Programme

<b>Demographical factors</b>	Value	Df	P value	Result
Age	42.093 <sup>a</sup>	28	.042	No Significant
Under graduation	86.534 <sup>a</sup>	56	.005	Significant
Gender	26.982 <sup>a</sup>	12	.008	Significant
Marital status	4.546 <sup>a</sup>	4	.337	No Significant
Place of residence	11.755 <sup>a</sup>	4	.019	Significant

Fathers occupation	17.652 <sup>a</sup>	16	.345	No Significant
Family income	38.142 <sup>a</sup>	24	.034	Significant

#### **Result and Discussion**

It is noted from the above table that the 'p' value for the demographic variables of Under Graduation, Gender, Place of Residence are less than 0.05 and hence the result is significant at 5% level. From the above the Age, Marital Status and Fathers occupation analysis it is concluded that there is no significant association is found.

#### 2. Association between Under Graduation and Satisfaction Level

<b>Satisfaction Level</b>	Value	Df	P value	Result
Size of campus	73.456 <sup>a</sup>	65	.221	No Significant
Library facility	73.156 <sup>a</sup>	52	.028	Significant
Computer lab facility	50.061 <sup>a</sup>	52	.551	No Significant
Hostel facility	30.972 <sup>a</sup>	52	.991	No Significant
Use of technology	70.218 <sup>a</sup>	52	.047	Significant
Teaching and syllabus	31.134 <sup>a</sup>	52	.990	No Significant
Industrial visits	48.729 <sup>a</sup>	52	.603	Significant
Seminars / conference	64.839 <sup>a</sup>	39	.006	Significant
Placement	74.216 <sup>a</sup>	48	.009	Significant
Skill development / workshop	83.828 <sup>a</sup>	52	.003	Significant

#### **Result and Discussion**

The above table shows that the 'p' value for the demographic variables of Library facility, Use of technology, Inertial visits, Seminars / conference, Placement, Skill development / workshopare less than 0.05 and hence the result is significant at 5% level. From the above the Size of campus, Computer lab facility, Hostel facility and Teaching and syllabus analysis it is concluded that there is no significant association is found.

#### **FINDINGS**

The MBA student's perception they have been satisfied inside by their real need of becoming more valuable person. While the reason why they choose Periyar University as their best choice comes from external factors such as low fee education, location, and university's marketing and internal factor such as to gain new experience like, library facility, seminars, conference, placement, skill development work shop. After the students have been studying in the university, they are satisfied enough with the physical characteristics such as university's facilities, education system, but they still require more psychological characteristics as they wish the university could provide such as student's support.

#### **SUGGESTION**

- 1. The students are satisfied with professional education of management studies. The importance is what is in their minds such as their ideas, their knowledge, and their creative think are about management concepts.
- 2. The students are satisfied with more relax and flexible education system. For example, if they fail in exam or assignment, project work they have a chance to improve it.
- 3. From the overall opinions about PeriyarUniversity, all respondents said that they were satisfied with the university. Problem about insufficient communication skill, students are improving their communication skill to get better job opportunities.
- 4. The students need the teachers to be their advisors when they have problems with their studies.

#### **CONCLUSION**

This research helps the researcher to understand the satisfaction level of MBA students who studied in Periyar university. Most of the students prepared to pursue MBA due to ample facilities and opportunities available in this university. Students expect more job opportunities from MNC's such as INFOSYS, WIPRO, TCS, HCL etc., industrial visits outside Tamilnadu, internships, project funding from organization. Apart from syllabus, importance must be given to improve technical skills and practical knowledge among students.

#### REFERENCE

- 1. Joseph SiaKee Ming (2010)," Institutional Factors Influencing Students' College Choice Decision in Malaysia: A Conceptual Framework: International Journal of Business and Social Science, Vol. 1 No.3; December 2010, pp.53-58
- 2. Lewis, A. and Airey, D. (2001). Tourism careers in Trinidad and Tobago: Perceptions of secondary school students. Tourism and hospitality research, 3 (1), 7-20.
- 3. Alshwiah, A. A. S. (2009). The effects of a blended learning strategy in teaching vocabulary on premedical students' achievement, satisfaction and attitude toward English Language, M.A. Thesis, Arabian Gulf University.
- 4. Bola, U. (2012, march). Attitude of prospective human resource personnel towards distance learning degrees. Online journal of distance learning admistration, 15(1).
- 5. C, K., & Akhil, A. (2015, march). A study on student percepton and satisfaction towards mba program in coimbatore. International journal of management and commerce innovation, 2(2), 574-577.
- 6. Gerda, B., & Rene, J. (2007). Student perception and attitudes about commonly service learning in the teacher training curriculam. South african journal of education, 27, 631-654.
- 7. Hanan Ahmed, E. (n.d.). EFL students perception and attitudes towards face book as an educational learning tool. international journal of humanities and social science invention, 5(9), 15-25.
- 8. Huang, C. J. (2014, August). Perception attitudes and needs of undergraduate student towards career in the hospitality industry an example from the undergraduate students in taiwan shoufa. The journal of international management studies, 9(2), 20-32.
- 9. Mohammed Nasser, H. A. (2015, August). Perception & attitudes towards blended learning for english courses a study of students of university of bisha. Canadian center of science and education, 8(9), 40-50.
- 10. Mulikat, O., & Fhintola, N. O. (2010, june). perception and attitude of students in relation to vandalism in a university library. Annals of library and information studies, 57, 146-149.
- 11. Ritesh, P., & Mitesh, P. (2012, January). Astudy on perception & attitude of students regarding factors which they consider while making selaction of institute in mba programme in gujarat state. Journal of arts science and commerce, 3(1), 115-121.

- 12. Sevgin, A. R., & Perin, O. (n.d.). Career perception of undergradurate tourism students A case study in Turkey. Journal of hospitality leisure Sport and tourism education, 6(1), 4-17.
- 13. Zubaidah, A., & Shaidatul Akma, B. A. (n.d.). A study on secondary school students perception of their motivation and attitude towards learning the english literature component. malaysia.
- 14. Kousalya Devi. M, Rajendhiran .N,2015. A study on work life balance of rural women entrepreneurs with special references to Salem district(Tamilnadu), International Journal of Business Intelligence & Eamp; Innovations, Vol:1, Issue: 2,nP.No:65-74
- 15. Rajendhiran .N, Kousalya Devi. M, 2015, A study on marketing strategies among agricultural entrepreneurs with special references to Salem district, Nehru Journal of Management Research, Vol. 1, Issue: 10, ISSN: 2230-7974, P.No:161-170
- 16. Rajendhiran .N, Kousalya Devi. M, 2015. Insurance regulatory and development authority Act,1999 (IRDA), ADROIT-2015, ISBN: 978-93-80530-89-5, P.No:91-101.
- 17. Yoganandan, G., & Vignesh, T. (2017). Challenges of Young Entrepreneurs. *Asia Pacific Journal of Research*, *1* (56), 112-115.
- 18. Yoganandan, G., & Vignesh, T. (2017). Entrepreneurship Skill Development in Various Business Sectors in Tamilnadu. *Internatioanl Journal of Research in Commerce,IT & Management*, 07 (09), 36-39.
- 19. Yoganandan, G., & Vignesh, T. (2017). Expectations and Effectiveness of MBA Students Among Educational Institution in Salem District of TamilNadu. *Asia Pacific Journal of Research*, *1* (55), 151-164.